# Comptroller's Update Tennessee Government Finance Officers Association

Jason Mumpower

Tennessee Comptroller of the Treasury

**S**eptember 27, 2023





## Today's Topics

- Legislative Update
- New Utility Board
- More Frequent Reappraisals
- Uniform Municipal Chart of Accounts
- CMFO and CCFO Update
- NEW for YOU!
- Budget Certificate Recognition





2023 Legislative Session

## Comptroller's Office Legislation

This year we worked with legislators to pass four









### Collateral on Local Gov't Deposits

#### Public Chapter 83

- Former law allowed federal savings banks to use first mortgage promissory notes and first deeds of trust as collateral
- New law conforms to eligible collateral as defined in TCA § 9-4-103

This bill makes it easier to monitor collateral, and thus public funds will be more securely safeguarded.



### Streamlining Property Tax Appeals

#### Public Chapter 184

• Removes the discretionary and optional appeal step to the Assessment Appeals Commission

This bill will result in faster resolution of property appraisal disputes and help make local government revenues more predictable.



## Statute of Limitations Change

#### Public Chapter 22

• Extends the statute of limitations to six years for the prosecution of official misconduct and destruction and tampering with government records.

This bill will hold bad actors accountable for misconduct they committed while in office that might not be discovered until a new official takes office.



### **New Utility Board**



Utility Management Review Board



Water & Wastewater Financing Board

OF THE TREASURY

### New Utility Board

## Tennessee Board of Utility Regulation

- Financial Distress
- Water Loss
- Customer Complaints





### Tennessee Board of Utility Regulation

- 11 members
- Work closely with TDEC
- Collaborate with USDA, ECD, and revolving funds



#### TBOUR will NOT...

Oversee, regulate, or vote on any issues related to municipal electric systems.





### Tennessee Board of Utility Regulation







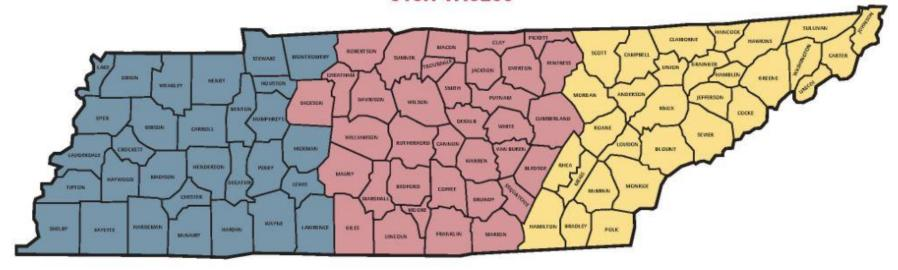
#### Division of Local Government Finance

#### Ross Colona Assistant Director of Utilities

Ross.Colona@cot.tn.gov 425 Rep. John Lewis Way N. Nashville, TN 37243

### Staff to the Tennessee Board of Utility Regulation (TBOUR)

615.747.5260



#### WEST TENNESSSEE

Nate Fontenot
Financial Analyst
615.747.5238
Nate.Fontenot@cot.tn.gov

#### MIDDLE TENNESSSEE

Meghan Huffstutter Financial Analyst 615.747.5379 Meghan Huffstutter@cot.tn.gov

#### EAST TENNESSSEE

Ben Johnson Financial Analyst 615.747.8831 Benjamin.S.Johnson@cot.tn.gov

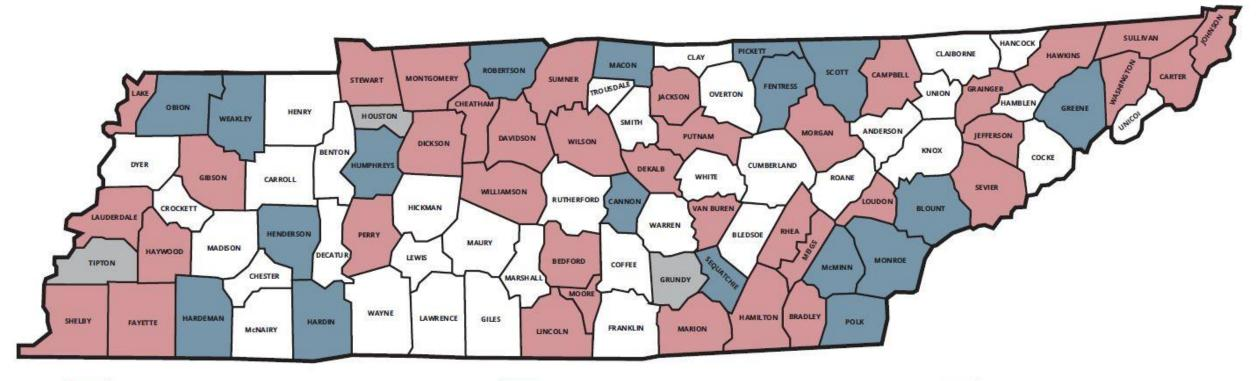
Please send correspondence to: Utilities@cot.tn.gov

## Today's Topics

- Legislative Update
- New Utility Board
- More Frequent Reappraisals
- Uniform Municipal Chart of Accounts
- CMFO and CCFO Update
- NEW for YOU!
- Budget Certificate Recognition



## 2023 Property Assessment Activity



RATIO STUDY COUNTY (38)





#### What is a Sales Ratio?

A Sales Ratio measures the distance between appraised value and market value.

As time passes between reappraisals, the disparity between these two values may increase.







## 2023 Adopted Appraisal Ratios

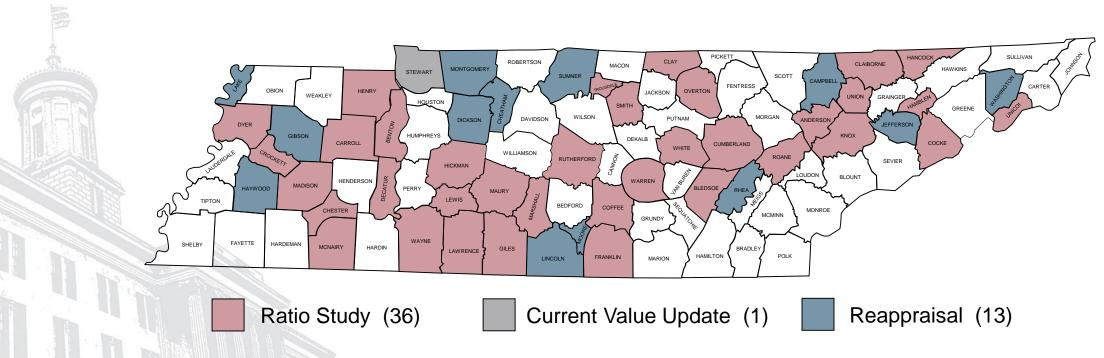
Coun	ty	Ratio	County	Ratio	County	Ratio	County	Ratio
Bedfo	ord (	0.6556	Grainger	0.6600	Loudon	0.7574	Shelby	0.7587
Bradle	ey (	0.7195	Hamilton	0.7053	Marion	0.7835	Stewart	0.6400
Camp	bell	0.5863	Hawkins	0.6921	Meigs	0.7339	Sullivan	0.6671
Carte	r (	0.7212	Haywood	0.6905	Montgomery	0.6251	Sumner	0.6156
Cheat	cham (	0.5906	Jackson	0.6625	Moore	0.6363	Van Buren	0.7778
David	son (	0.7143	Jefferson	0.5716	Morgan	0.6688	Washington	0.6527
DeKal	b (	0.6737	Johnson	0.6691	Perry	0.7001	Williamson	0.6438
Dicks	on	0.6039	Lake	0.7615	Putnam	0.7410	Wilson	0.6976
Fayet	te (	0.7311	Lauderdale	0.7648	Rhea	0.6000		
Gibso	n (	0.7100	Lincoln	0.6100	Sevier	0.5362		

## Some Properties are Assessed Each Year





## 2024 Property Assessment Activity





## More Frequent Reappraisals.



#### A Proposed Change

Moving From...

Moving To...



4, 5, and 6 2, 3, and 4



## Benefits of More Frequent Revaluation

- ✓ Everyone Pays their Fair Share
- ✓ Taxpayer Friendly
- ✓ More Predictable Revenue





#### What's Next

- Discussing Ideas and Formulating Legislation
- Examine Resources and Staffing
- Engage with your leaders about your reappraisal cycle



#### Uniform Chart of Accounts



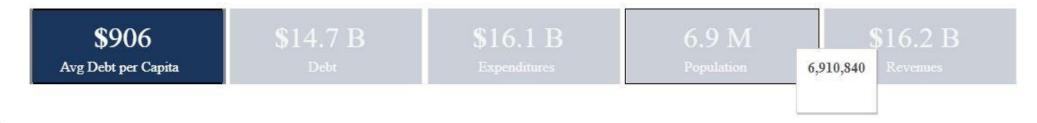
TENNESSEE COMPTROLLER OF THE TREASURY

#### What is a Uniform Chart of Accounts?

- A uniform chart of accounts uses common account numbers to categorize various revenues, expenditures, assets, liabilities, and fund balances.
- A uniform chart of accounts allows data to be comparable across Tennessee.



#### TAG Dashboard

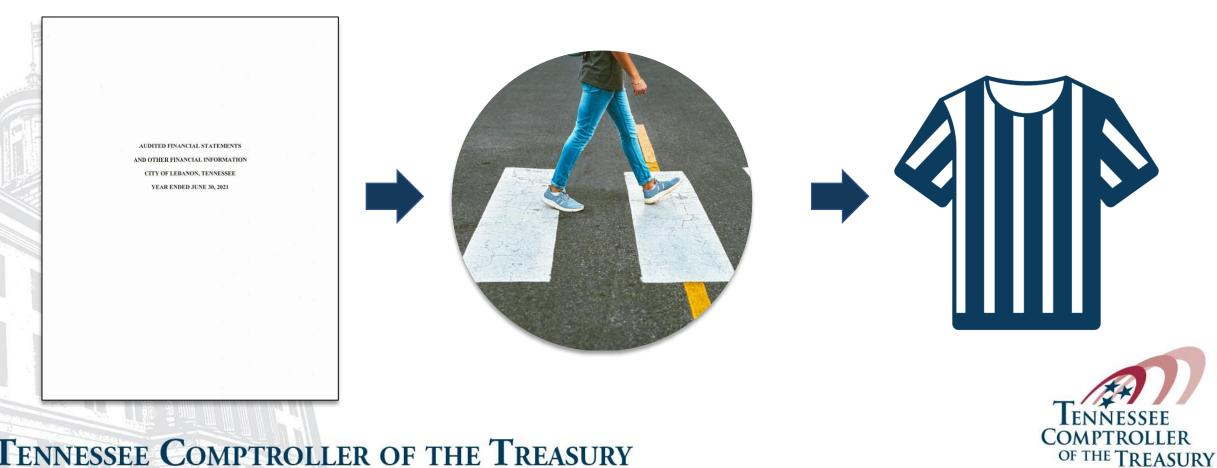




Visit TAG at tncot.cc/tag



#### Fiscal Year 2023 Audits



#### Visit our Website





## CMFO and CCFO Update









#### **Active Finance Officers**

CMFO Program	CCFO Program		
632 Active CMFOs	433 Active CCFOs		
218 students enrolled	170 in current class		

Learn more: tncot.cc/financeofficer



## CMFO and CCFO Continuing Education

Free Continuing Professional Education (16 hours)

- Jackson, October 17-18 (in-person)
- Nashville, October 25-26 (in-person and virtually)

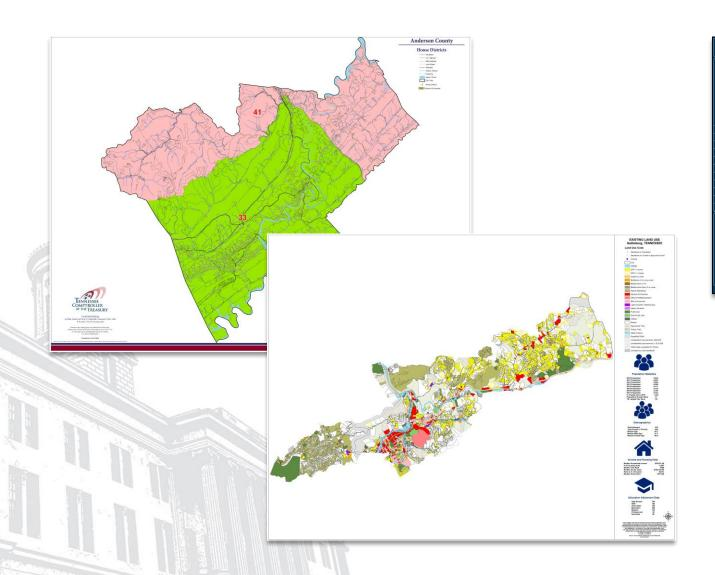
Register at: tncot.cc/cpe2023



## Today's Topics

- Legislative Update
- New Utility Board
- More Frequent Reappraisals
- Uniform Municipal Chart of Accounts
- CMFO and CCFO Update
- NEW for YOU!
- Budget Certificate Recognition





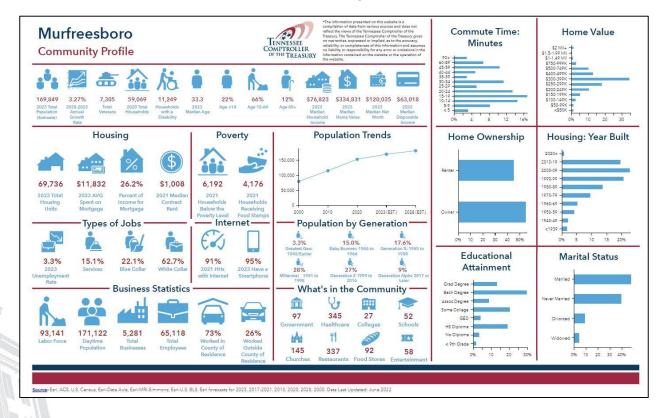


Mapping Tennessee Education tncot.cc/mappingeducation



### Introducing

#### Community Profiles







#### Murfreesboro

#### Community Profile



\*The information presented on this website is a compilation of data from various sources and does not reflect the views of the Tennessee Comptroller of the Treasury. The Tennessee Comptroller of the Treasury gives no warranties, expressed or implied, as to the accuracy, reliability, or completeness of this information and assumes no liability or responsibility for any error or omissions in the information contained on the website or the operation of the website.
























\$63,018

169,849 3.27% 2020-2023 2023 Total Population Annual Growth (Estimate) Rate

7,305 Total Veterans

59,069 11,249 2020 Total Households

33.3 2023 Households with a Median Age Disability

22% 66% Age <18 Age 18-64

12% Age 65+

150,000

100,000

50,000

2000

2010

2023 Median Household Income

2023 Median Home Value

**Population Trends** 

2023 Median Net Worth

\$120,035

2023 Median Disposable Income

2023 (EST.) 2028 (EST.)

60-89

45-59

35-39

30-34

20-24

10-14

5-9

< 5

0%

#### Housing



69,736

2023 Total

Housing

Units



\$11,832

2023 AVG

Spent on

Mortgage



26.2%









Poverty





Percent of 2021 Median Income for Contract Mortgage Rent

6,192 4,176

2021 Households Below the Poverty Level

2021 Households Receiving Food Stamps

#### Internet









3.3% Greatest Gen: 1945/Earlier 28% Millennial 1981 to

15.0% 17.6% Baby Boomer: 1946 to Generation X: 1965 to 27% Generation Z 1999 to Generation Alpha 2017 or

Population by Generation —

#### Types of Jobs



3.3%

2023

Unemployment

Rate









Blue Collar

62.7%

White Collar

2023 Have a Smartphone













91%

2021 HHs

with Internet





26% Worked Outside



Residence

#### What's in the Community ....



145

Churches



337





58 Restaurants Food Stores Entertainment

52

12

#### \$2 Mil+ -\$1.5-1.99 Mil \$1-1.49 Mil \$750-999K \$500-749K \$400-499K \$300-399K \$250-299K \$200-249K \$150-199K \$100-149K \$50-99K <\$50K 10 20 096 30

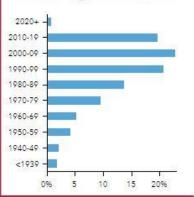
Home Value




8

Commute Time:

Minutes



Housing: Year Built



Educational



#### **Business Statistics**





















73% Worked in County of Residence























169,849

2023 Total Population (Estimate)



2020-2023 Annual. Growth Rate



59,069

11,249



33.3 22%



**Poverty** 

66%

12%

Household

Income



\$334,831 \$120,035

7,305

Total Veterans

2020 Total Households Households with a Disability

2023 Median Age Age <18

Age 18-64

Age 65+

\$76,823 2023 Median

2023 Median Home Value

2023 Median Net Worth

2023 Median Disposable Income

\$63,018

#### Housing



69,736

2023 Total

Housing

Units



\$11,832

2023 AVG

Spent on

Mortgage



26.2%





2021 Median Percent of Income for Contract Rent Mortgage



6,192

2021 Households Below the Poverty Level

4,176

2021 Households Receiving Food Stamps

### What's in the Community



97



Restaurants Food Stores

27 Colleges

-





145

Churches

Government

337



13

58 Entertainme

#### Types of Jobs



3.3%

2023 Unemployment

Rate



15.1%

Services



22.1%

Blue Collar







62.7% White Collar





with Internet



2023 Have a

#### Internet-





Smartphone



#### **Business Statistics** 171,122 93,141 5,281 65,118 73% 26% Worked in Worked Labor Force Daytime Total Total Population Businesses Outside Employees County of Residence County of Residence **Population Trends** 150,000 100,000 50,000

2020

2023 (EST.)

2028 (EST.)

TENNESSEE COMPTROLLER OF THE TREASURY

2010

2000



### **Data Sources**

























# Where Can I Find My Profile?

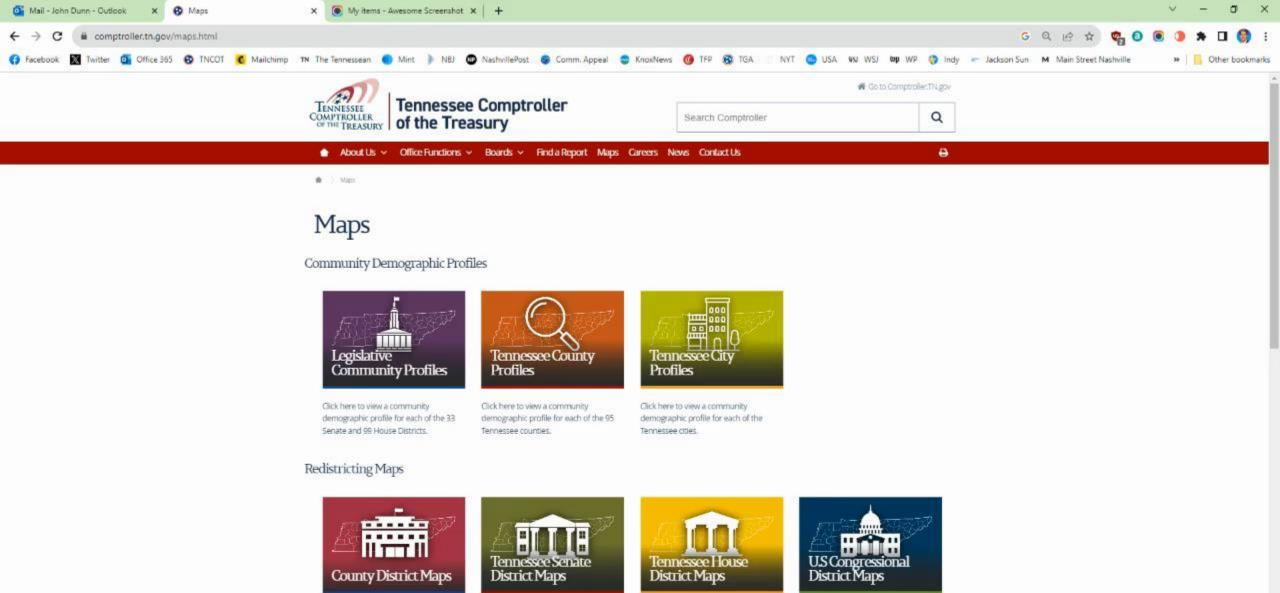
comptroller.tn.gov/maps











Click here to view and downland maps including County Commission Districts and Voting Precinct boundaries in Tennessee.

Click here to view and download maps of all 33 Tennessee Senate Districts.



Click here to view and download maps of all 99 Tennessee House Districts.

Click here to view and download maps of all nine U.S. Congressional Districts in the State of Tennessee.





































# Using the Data

- Determine where to allocate funding and other resources based on population needs.
- Plan for the future by understanding trends using past data and future projections.
- Great information for grant writing.



# City and County Community Profiles

Visit

comptroller.tn.gov/maps







# **Budget Certificate Criteria**

- Budget adopted on or before fiscal year end;
- Budget filed with Comptroller's Office within 15 days of adoption;
- No issues of concern raised during our budget review; and
- Local government is not currently under the oversight of the Tennessee Board of Utility Regulation

#### **Counties**

Anderson County

Bedford County

**Blount County** 

Campbell County

Cannon County

Cheatham County

**Decatur County** 

DeKalb County

Fayette County

Franklin County

Giles County

Hamblen County

Hamilton County

Henderson County

Hickman County

**K**nox County



#### **Counties**

Loudon County Scott County

Marion County Sevier County

Marshall County Stewart County

McNairy County Sumner County

Metro Trousdale County Unicoi County

Metro Davidson County Union County

Monroe County Warren County

Roane County Washington County



#### **Counties**

White County

Williamson County

Wilson County





#### Cities and Towns

Adams Auburntown

Alexandria Bartlett

Algood Baxter

Altamont Blaine

Ardmore Carthage

Arlington Cedar Hill

Ashland City Centertown

Athens Chapel Hill

TENNESSEE COMPTROLLER OF THE TREASURY

#### Cities and Towns

Charleston Dandridge

Charlotte Dayton

Chattanooga Dowelltown

Clarksville Eagleville

Collierville East Ridge

Cookeville Enville

Cornersville Estill Springs

Cowan Etowah

TENNESSEE COMPTROLLER OF THE TREASURY

#### Cities and Towns

Forest Hills Jonesborough

Gallatin Kimball

Germantown Kingston

Goodlettsville Kingston Springs

Greenback Knoxville

Henderson Lafayette

**Henry** Lakesite

Jefferson City Lookout Mountain



#### Cities and Towns

Loudon Morrison

Maryville Morristown

Maynardville Mosheim

McLemoresville Mountain City

McMinnville Mt. Juliet

Medina Murfreesboro

Medon New Hope

Monteagle New Tazewell



#### Cities and Towns

Nolensville Pulaski

Oak Ridge Red Bank

Orme Ridgeside

Parkers Crossroads Ripley

Pegram Rockford

Piperton Rockwood

Pleasant Hill Sevierville

Pleasant View Shelbyville



#### Cities and Towns

Springfield

Stantonville

**Tazewell** 

Thompson's Station

**Trenton** 

Unicoi

Whiteville

TENNESSEE COMPTROLLER OF THE TREASURY

#### Utility Districts & Authorities

Hamilton Co. Water & Wastewater Authority

Watauga River Regional Water Authority

Water & Wastewater Authority of Wilson Co.

Water & Wastewater Authority of Coffee Co.

Water Authority of Dickson County

West Robertson Water Authority

Alpha-Talbott Utility District

Arthur-Shawanee Utility District

Bangham Utility District

Bedford County Utility District

Bon De Croft Utility District

Cagle-Fredonia Utility District

Calhoun-Charleston Utility District

Castalian Springs-Bethpage Utility District

Cedar Grove Utility District

Center Grove-Winchester Springs Utility District





#### Utility Districts & Authorities

Chuckey Utility District

Consolidated Utility District of Rutherford County

Cookeville Boat Dock Road Utility District

Copper Basin Utility District

Cordell Hull Utility District

County Wide Utility District

Crockett Public Utility District

Cumberland Utility District of Roane & Morgan Counties

Cunningham Utility District

DeKalb Utility District

DeWhite Utility District

East Montgomery Utility District

Eastside Utility District

Elk River Public Utility District

Fall River Road Utility District

First Utility District of Carter County





#### Utility Districts & Authorities

First Utility District of Hardin County

First Utility District of Hawkins County

First Utility District of Tipton County

Gibson County Utility District

Gladeville Utility District

Glen Hills Utility District

Grandview Utility District

H.B. and T.S. Utility District

Hallsdale-Powell Utility District

Hampton Utility District

Harbor Utility District

Hardeman-Fayette Utility District

Harpeth Valley Utility District

Hendersonville Utility District

Hillsville Utility District

Hixson Utility District





#### Utility Districts & Authorities

Humphreys County Utility District Middle Tennessee Natural Gas Utility District

Huntsville Utility District

Milcrofton Utility District

Knox-Chapman Utility District

Natural Gas Utility District of Hawkins County

Laguardo Utility District Nolensville-College Grove Utility District

Lake County Utility District

North Stewart Utility District

Lakeview Utility District North Utility District of Decatur & Benton Counties, TN

Madison Suburban Utility District of Davidson County

North Utility District of Rhea County

Mallory Valley Utility District

North West Utility District



#### Utility Districts & Authorities

Northeast Henry County Utility District

Northeast Knox Utility District

Northwest Dyersburg Utility District

Northwest Henry Utility District

Oak Ridge Utility District

Ocoee Utility District

Old Gainesboro Road Utility District

Paris-Henry County Public Utility District

Persia Utility District

Plateau Utility District

Poplar Grove Utility District

Powell Valley Utility District

Powell-Clinch Utility District

Public Utility District of Jefferson & Cocke Counties

Reelfoot Lake Regional Utility and Planning District

Riceville Utility District



#### Utility Districts & Authorities

River Road Utility District

Roane Central Utility District

Russellville-Whitesburg Utility District

Savannah Valley Utility District

Second South Cheatham Utility District

Sevier County Utility District

Shady Grove Utility District

Smith Utility District

South Blount County Utility District

South Carroll Utility District

South Cumberland Utility District

South Elizabethton Utility District

South Giles Utility District

Surgoinsville Utility District

Sylvia-Tennessee City-Pond Utility District

Unicoi County Gas Utility District





#### Utility Districts & Authorities

Warren County Utility District

Watts Bar Utility District

West Cumberland Utility District

West Knox Utility District

West Overton Utility District

West Stewart Utility District of Stewart County

West Warren-Viola Utility District

White House Utility District





### **Energy Authorities**

Erwin Utilities Authority

Jackson Energy Authority

Paris Utility Authority

Union City Energy Authority





# Free Public Records Training

- Knoxville, October 11
- Nashville, October 18
- Jackson, October 25

To learn more, visit: tncot.cc/openrecords

TENNESSEE COMPTROLLER OF THE TREASURY



OF THE TREASURY


Local Government Audit

Administrator of Standards

Research and Compliance

John Troyer





"Sandy"
State Artifact





# Comptroller's Update Tennessee Government Finance Officers Association

Jason Mumpower

Tennessee Comptroller of the Treasury

**S**eptember 27, 2023



